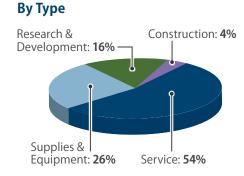
MARYLAND

\$21.6 BILLION SPENT IN STATE # 6.3% OF STATE GDP

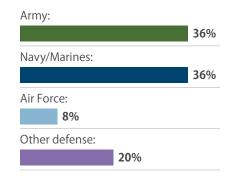
OF TOTAL U.S.
DEFENSE SPENDING

\$3,638 PER RESIDENT

CONTRACTS



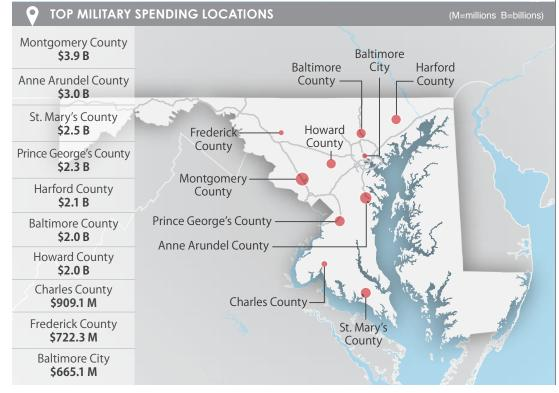
By Service



Top Contractors (M=millions B=billions) Lockheed Martin \$1.2 B Johns Hopkins University \$917.4 M Textron \$747.8 M **Huntington Ingalls** \$738.8 M ManTech International \$587.2 M **BAE Systems** \$527.5 M \$349.8 M Johns Hopkins Health System **URS** \$291.0 M SAIC \$281.0 M **Computer Sciences Corporation** \$250.1 M

Value of Contract Awards Performed (Billions)





DEFENSE PERSONNEL

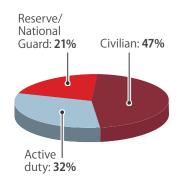
\$7.6 Billion

TOTAL PAYROLL

95,578

TOTAL PERSONNEL

Allocation, By Type



Top Personnel Locations

Prince George's County

Prince Geo	orge's Co	unty
		19,753
Anne Arur	ndel Coui	nty
		17,544
Montgom	ery Coun	ity
	-	,293
Howard C	ounty	
	5,328	
Charles Co	ounty	
	500	
Baltimore	County	
	285	
St. Mary's	County	
	245	
Harford Co	ounty	
4,9		
Calvert Co	untv	
3,86	•	
Baltimore	City	
2,786	City	

Sources: Defense Manpower Data Center, U.S. Bureau of Economic Analysis, U.S. Census Bureau, and Chmura Economics & Analytics.